

FTIR engine



C15511-01

Compact FT-NIR spectroscopic module that can be incorporated into portable analytical instruments

The C15511-01 Fourier transform infrared spectrometer (FTIR) engine is compact enough to carry in just one hand. A Michelson optical interferometer and control circuit are built into a palm-sized enclosure. Spectrum and absorbance can be measured by connecting a PC via USB. It can be applied to real-time measurement performed on site without bringing the measurement sample into the analysis room as well as continuous monitoring.

The optical interferometer has a built-in light input section, beam splitter, fixed mirror, movable mirror (ϕ 3 mm), and photodetector. The photodetector acquires light intensity signals that vary depending on the position of the movable mirror. The optical spectrum is obtained by processing (Fourier transform) these light intensity signals.

The FTIR engine has a built-in semiconductor laser (VCSEL: vertical cavity surface emitting laser) for monitoring the movable mirror position, which allows spectrum measurement with high wavelength accuracy.

The product includes evaluation software with functions for setting measurement conditions, acquiring and saving data, drawing graphs, and so on. Furthermore, the dynamic link library (DLL) function specifications are disclosed, so users can create their original measurement software programs.

Features

- **■** Compact: palm size
- Optical fiber input type
- ➡ High S/N Suitable for diffuse reflection measurements and absorbance measurements
- ⇒ Spectral response range: 1100 to 2500 nm

Applications

- Process analysis
- → Material inspection
- **■** Farm product inspection
- → Plastic screening
- Concrete strength measurement
- Film thickness measurement
- Medical and healthcare equipment

Structure

Parameter	Specification		
Optical interferometer	Michelson interferometer (with a built-in φ3 mm movable mirror)	-	
Photodetector	InGaAs PIN photodiode	-	
Light input method	Optical fiber input type*1 (with SMA connector)	-	
Interface	USB 2.0	-	
Dimensional outline*2	$49 \times 57 \times 76$ (excluding protrusions)	mm	
Weight	Approx. 300	g	

^{*1:} Optical fiber A15363-01 (core diameter: 600 µm, NA: 0.22)

^{*2:} Excluding protrusions of optical input parts and the like

→ Absolute maximum ratings

Parameter	Symbol	Condition	Value	Unit
Operating temperature	Topr	No dew condensation*3	+5 to +50	°C
Storage temperature	Tstg	No dew condensation*3	-20 to +70	°C

^{*3:} When there is a temperature difference between a product and the surrounding area in high humidity environment, dew condensation may occur on the product. Dew condensation on the product may cause deterioration in characteristics and reliability.

□ Optical characteristics [Ta=25 °C, light input through optical fiber (core diameter 600 μm, NA 0.22)]

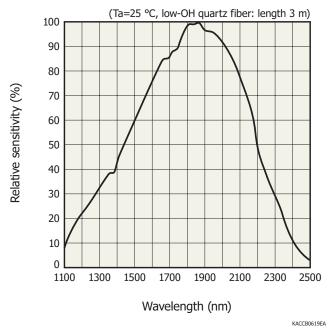
Parameter	Symbol	Condition	Min.	Тур.	Max.	Unit
Spectral response range	λ		-	1100 to 2500	-	nm
Spectral resolution (FWHM)*4	-	λ=1533 nm	-	5.7	8	nm
Wavelength reproducibility	λr		-0.5	-	+0.5	nm
Wavelength temperature dependence	λTd		-0.06	-	+0.06	nm/°C
Signal-to-noise ratio*5*6	S/N		10000	-	-	-

^{*4:} Wavenumber resolution (FWHM) equivalent to 25 cm⁻¹

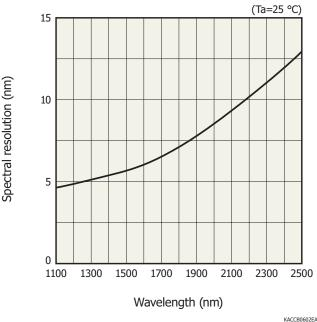
Electrical characteristics

Parameter	Min.	Тур.	Max.	Unit
A/D conversion	-	16	-	bit
Drive frequency	225	275	325	Hz
USB bus power current consumption	-	450	500	mA

Spectral response (typical example)



Spectral resolution vs. wavelength (typical example)



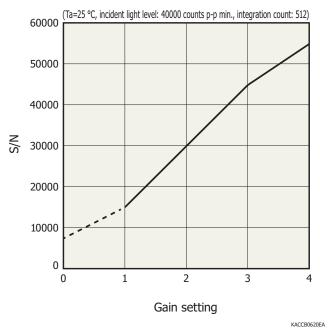
1010000022

Note: Exceeding the absolute maximum ratings even momentarily may cause a drop in product quality. Always be sure to use the product within the absolute maximum ratings.

^{*5:} Ratio of the peak value of the spectrum data when light is incident to the root mean square (rms) of noise in the dark state

^{*6:} Incident light level 40000 counts p⁻p min., integration count 512, gain setting 1 to 4

S/N vs. gain setting (typical example)



Evaluation software (accessory)

By installing the evaluation software (HmFTIR02Main.exe) into a PC, you can perform the following basic operations.

- · Acquire and save measured data
- · Measurement condition setting
- · Acquire module information (type no., serial number, spectral response range, etc.)
- · Display graphs
- · Arithmetic function

Compare against reference data (absorbance and the like)

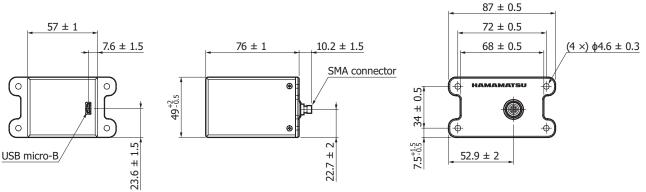
Note: Up to eight FTIR engines can be connected to a single PC and used.

Compatible OS: Microsoft® Windows® 10 (32-bit, 64-bit)



Microsoft and Windows are registered trademarks of Microsoft Corporation in the United States and/or other countries.

Dimensional outline (unit: mm)



KACCA0449EA



Precautions

- · Do not apply excessive vibration or shock to the product. Excessive vibration or shock can misalign the internal optical components of the product.
- · This product is classified as Class 1 under the laser standard IEC60825-1: 2014. Do not disassemble the product to prevent laser light from entering your eyes.

Accessories

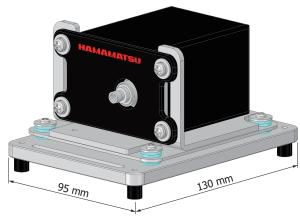
- · CD-ROM (instruction manual, evaluation software, etc.)
- · USB cable (USB 2.0 micro-B connector type)

Options (sold separately)

■ Input optical fiber A15363-01

Type no.	Product name	Core diameter (µm)	Specifications
A15363-01	Fiber for visible/near infrared range	ф600	NA=0.22, length=1.5 m, low cost With SMA905D connector on each end

- Vibration isolation table A15835-01
- · Vibration isolation table equipped with FTIR engine



KACCC1025FA

Related information

www.hamamatsu.com/sp/ssd/doc_en.html

- Precautions
- · Disclaimer

Information described in this material is current as of April 2021.

Product specifications are subject to change without prior notice due to improvements or other reasons. This document has been carefully prepared and the information contained is believed to be accurate. In rare cases, however, there may be inaccuracies such as text errors. Before using these products, always contact us for the delivery specification sheet to check the latest specifications.

The product warranty is valid for one year after delivery and is limited to product repair or replacement for defects discovered and reported to us within that one year period. However, even if within the warranty period we accept absolutely no liability for any loss caused by natural disasters or improper product use. Copying or reprinting the contents described in this material in whole or in part is prohibited without our prior permission.

A A MAT

www.hamamatsu.com

HAMAMATSU PHOTONICS K.K., Solid State Division

1126-1 Ichino-cho, Higashi-ku, Hamamatsu City, 435-8558 Japan, Telephone: (81)53-434-3311, Fax: (81)53-434-5184

U.S.A.: Hamamatsu Corporation: 360 Footbill Road, Bridgewater, N.J. 08807, U.S.A., Telephone: (1)908-231-1960, Fax: (1)908-231-1218, E-mail: usa@hamamatsu.com

Germany: Hamamatsu Photonics Deutschland GmbH: Arzbergerstr. 10, D-82211 Herrsching am Ammersee, Germany, Telephone: (49)8152-375-0, Fax: (49)8152-265-8, E-mail: info@hamamatsu.de

France: Hamamatsu Photonicis France S.A.R.L.: 19, Rue du Saule Trapu, Parc du Moullin de Massy, 91882 Massy, Cedex, France, Telephone: (33)1 69 53 71 00, Fax: (33)1 69 53 71 10, E-mail: info@hamamatsu.de

Northe Kingdom: Hamamatsu Photonicis Norden AB: Torshamnsgatan 35 16440 Kista, Sweden, Telephone: (46)8-509 031 00, Fax: (46)8-509 031 01, E-mail: info@hamamatsu.se

Italy: Hamamatsu Photonics Italia S.r.l.: Strada della Moia, 1 int. 6, 20020 Arese (Milano), Italy, Telephone: (39)02-93 58 17 33, Fax: (39)02-93 58 17 41, E-mail: info@hamamatsu.it

China: Hamamatsu Photonics (China) Co., Ltd.: 1201 Tower B, Jiaming Center, 27 Dongsanhuan Bellu, Chaoyang District, 100020 Beijing, P.R.China, Telephone: (86)10-6586-6006, Fax: (86)10-6586-2866, E-mail: hpc@hamamatsu.com.cn

Taiwan: Hamamatsu Photonics Taiwan Co., Ltd.: 8F-3, No. 158, Section2, Gongdao 5th Road, East District, Hsinchu, 300, Taiwan R.O.C. Telephone: (86)3-659-0081, E-mail: info@hamamatsu.com.cn